

GMT MONTHLY MEMBERSHIP PROGRESS REPORT

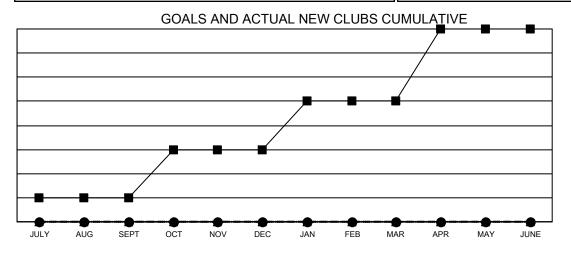
Multiple District 12

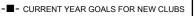
Results as of: 7/31/2024

LOCATION: TENNESSEE

GMT CA 1

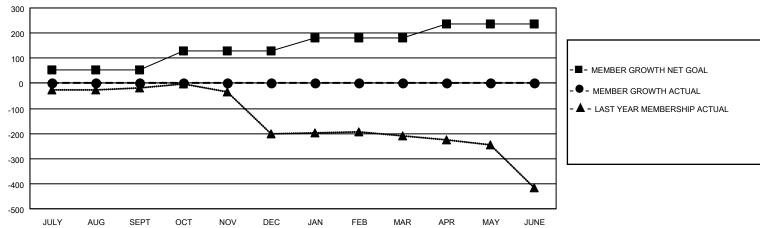
							• • • • • • • • • • • • • • • • • • • •	
Clubs				Members				
	RESULTS FOR	R 2024-2025		RESULTS FOR 2024-2025				
QUARTER	NEW CLUB GOAL	NEW CLUBS	DROPPED CLUBS	QUARTER MEME	BER GROWTH NET GOAL	MEMBER GROWTH ACTUAL	DROPPED MEMBERS ACTUA (including transfers)	
JULY/AUG/SEPT	1	0	0	JULY/AUG/SEPT	52	62	30	
OCT/NOV/DEC	2	0	0	OCT/NOV/DEC	77	0	0	
JAN/FEB/MAR	2	0	0	JAN/FEB/MAR	52	0	0	
APR/MAY/JUNE	3	0	0	APR/MAY/JUNE	56	0	0	





- ● CURRENT YEAR ACTUAL NEW CLUBS
- ▲ LAST YEAR ACTUAL NEW CLUBS

GOALS AND ACTUAL MEMBERS CUMULATIVE



DROPPED CLUBS: 0		19 CLUBS OF 167 ADDED 1 OR MORE NEW MEMBERS	GENDER DISTRIBUTION MALE 2,125 (59.54%)		
DROPPED MEMBERS			FEMALE	1,444 (40.46%)	
DECEASED	5	CLICK HERE FOR CUMULATIVE	TOTAL FAMILY UNIT MEMBERS		791
CLUB CANCELLED	0	MEMBERSHIP DATA			400
OTHER 25			FAMILY MEMBERS PAYING HALF DUES		403
TOTAL	30		0000		